

Self-Propelled Articulating Booms

Z®-45 XC™

Specifications

Models	Z-45 XC		
Measurements	US	Metric	
Working height maximum*	51 ft 6 in	15.86 m	
Platform height maximum	45 ft 6 in	13.86 m	
Horizontal reach maximum	24 ft 9 in	7.55 m	
Up and over clearance maximum	24 ft 5 in	7.44 m	
▲ Platform length	2 ft 6 in	0.76 m	
A Platform width	6 ft	1.83 m	
A Height - stowed	7 ft 4 in	2.25 m	
▲ Length - stowed	21 ft 10 in	6.65 m	
▲Width	7 ft 6 in	2.29 m	
▲ Wheelbase	6 ft 8 in	2.03 m	
⚠ Ground clearance - center	14.8 in	0.37 m	

Productivity

660 lb	300 kg	
1,000 lb	454 kg	
160°		
133°		
355° non-continuous		
zero		
4.5 mph	7.24 km/h	
0.61 mph	0.98 km/h	
45%		
5 ft 6 in	1.68 m	
14 ft 9 in	4.50 m	
12 V DC proportional		
315/55 D20		
	1,000 lb 160° 133° 355° non-continuous zero 4.5 mph 0.61 mph 45% 5 ft 6 in 14 ft 9 in 12 V DC proportional	

Power

Power source	60 hp (44.7 kW) F	49 hp (36.5 kW) Deutz D2.9L4 diesel T4f 60 hp (44.7 kW) Ford MSG425 Gas/LPG Dual Fuel 48 hp (35.8 kW) Perkins 404F-E22T diesel T4f	
Auxiliary power unit	12 V DC		
Hydraulic tank capacity	22 gal	83 L	
Fuel tank capacity	17 gal	64.4 L	

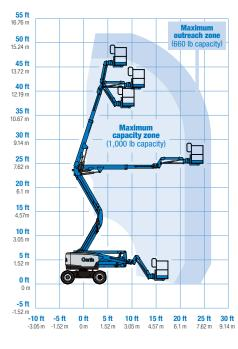
Weight****

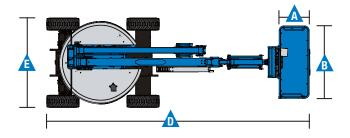
4WD	16,360 lb	7,421 kg

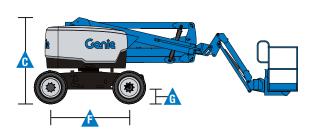
Standards Compliance

ANSI A92.2, CSA B354.6

Range Of Motion Z-45 XC







^{*} The metric equivalent of working height adds 2 m to platform height. U.S. adds 6 ft to platform height.

** In lift mode (platform raised), the machine is

designed to operate on firm, level surfaces only.

*** Gradeability applies to driving on slopes. See operator's manual for details regarding slope ratings.

^{****} Weight will vary depending on options and/or country standards.



Self-Propelled Articulating Booms

7®-45 XC™

Features

Standard Features

Measurements

Z-45 XC

- 51 ft 6 in (15.86 m) working height
- 24 ft 9 in (7.55 m) horizontal reach
- 24 ft 5 in (7.44 m) up and over clearance
- 660 lb (300 kg) unrestricted and 1,000 lb (454 kg) restricted lift capacity

Productivity

- 5 ft (1.52 m) jib boom
- 4WD
- Active oscillation
- Self-leveling platform
- 160° Hydraulic platform rotation
- Proportional joystick controls
- Drive enable
- AC power cord to platform
- Alarm package: Flashing beacon and travel alarm
- Horn
- Hour meter
- Tilt alarm
- Descent alarm
- Flashing beacons and travel alarm
- 355° non-continuous turntable rotation
- Positive traction drive
- Two speed wheel motors
- Work tray
- · Platform entry toeboard
- Lift Guard[™] Contact Alarm
- · Dual parallelogram for vertical wall tracking
- Load Sense

Power

- 12 V DC auxiliary power
- Swing out engine tray
- Intake air heater (Deutz engine only)

Easily Configured To Meet Your Needs

Platform Options

 Steel 6 ft (1.83 m) dual entry with side swing gate (standard)

Engine Options

- 49 hp (36.5 kW) Deutz T4f diesel (standard)
- 60 hp (44.7 kW) Ford MSG425 Gas/LP Dual Fuel
- 48 hp (35.8 kW) Perkins 404F-E22T T4f diesel

Tire Options

- Rough terrain foam-filled (standard)
- Rough terrain non-marking (foam-filled)



Options & Accessories

Productivity

- Lift Power[™]
 - 3 kW AC Generator
 - 12 kW 240 V / 60 Hz Welder Ready package
 - 12 kW Welder Equipped, Select Lincoln or Miller (12 kW options include a fire extinguisher and fireproof sleeves)
- Lift Guard Platform Mesh Half
- Lift Guard Platform Mesh Full
- Platform top auxiliary rail
- Air line to platform
- Thumb rocker steer
- Specialty hydraulic oil (Cold weather, fire resistant or biodegradable)
- Aircraft protection package*
- Hostile environment kit
- Panel cradle package
- Light package
- Lockable platform control box cover
- Tow package
- Operator Protective Structure**
- Fall Arrest Bar
- Florescent tube caddy**
- Pipe cradle (pair)**
- Lift Tools Expo Installer**

Power

- Engine gauge package (Ford engine only)
- Cold Weather Packages
- LPG tank 33.5 lb (15.19 kg) capacity
- Positive air shut off system (Deutz engine only)

** Available through aftermarket parts only

Genie United States

6464 185th Ave. NE Redmond, WA 98052 Telephone +1 (425) 881-1800 Toll Free in USA/Canada +1 (800)-536-1800 Fax +1 (425) 883-3475

Distributed By:

Effective Date: January, 2019. Product specifications and prices are subject to change without notice or obligation. The photographs and/or drawings in this document are for illustrative purposes only. Refer to the appropriate Operator's Manual for instructions on the proper use of this equipment. Failure to follow the appropriate Operator's Manual when using our equipment or to otherwise act irresponsibly may result in serious injury or death. The only warranty applicable to our equipment is the standard written warranty applicable to the particular product and sale and we make no other warranty, express or implied. Products and services listed may be trademarks, service marks or trade names of Terex Corporation and/or their subsidiaries in the USA and many other countries. Terex, Genie and AWP are registered trademarks of Terex Corporation or its subsidiaries. © 2019 Terex Corporation.

z45RT 02100. Part No. 109362 WWW.geniellift.com

^{*} Reduces platform capacity to 600 lb (max outreach zone) and 940 lb (max capacity zone)