Genie[®] GS[™]-2032 & GS-2046

Specifications

Models	GS-2032 GS-2046		E-Drive		
Measurements	US	Metric	US	Metric	
Working height max indoor ⁽¹⁾	26 ft 1 in	8.13 m	26 ft 1 in	8.13 m	
Working height max outdoor ⁽¹⁾	22 ft	6.88 m	22 ft 4 in	6.98 m	
A Platform height max indoor	20 ft 1 in	6.13 m	20 ft 1 in	6.13 m	
A Platform height max outdoor	16 ft	4.88 m	16 ft 4 in	4.98 m	
B Platform height - stowed	3 ft 6 in	1.07 m	3 ft 6 in	1.07 m	
C Platform length - outside	7 ft 5 in	2.26 m	7 ft 5 in	2.26 m	
G Platform length - outside, extended	10 ft 5 in	3.18 m	10 ft 5 in	3.18 m	
Slide-out platform extension deck - length	3 ft	0.91 m	3 ft	0.91 m	
Platform width - outside	2 ft 8 in	0.81 m	3 ft 9.5 in	1.16 m	
Guardrail height	3 ft 7 in	1.10 m	3 ft 7 in	1.10 m	
Toeboard height	6 in	15 cm	6 in	15 cm	
B Height - stowed (folding rails)	7 ft 2 in	2.18 m	7 ft 2 in	2.18 m	
B Height - stowed (rails lowered)	5 ft 11 in	1.80 m	5 ft 2 in	1.57 m	
C Length machine - stowed	8 ft	2.44 m	8 ft	2.44 m	
Length machine - stowed, extended	10 ft 11 in	3.33 m	10 ft 11 in	3.33 m	
G Width	2 ft 8 in	0.81 m	3 ft 10 in	1.16 m	
🕒 Wheelbase	6 ft 1 in	1.85 m	6 ft 1 in	1.85 m	
Ground clearance (center) - pothole quards retracted	5 in	12 cm	5 in	12 cm	
Ground clearance - pothole guards deployed	0.9 in	2.30 cm	0.9 in	2.30 cm	
Productivity					
Max. platform occupancy (in/out)	2/1	2/1	2/1	2/1	
Lift capacity	800 lb	363 kg	1,200 lb	544 kg	
Lift capacity - extension deck extended	250 lb	113 kg	250 lb	113 kg	
Max. platform drive height	20 ft 1 in	6.13 m	20 ft 1 in	6.13 m	
Drive speed - stowed	2.0 mph	3.2 km/h	2.0 mph	3.2 km/h	
Drive speed - raised	0.5 mph	0.8 km/h	0.5 mph	0.8 km/h	
Gradeability - stowed ⁽²⁾	30 %	30 %	25 %	25 %	
Turning radius - inside/outside	0/7 ft	0/2.13m	0/7 ft 6 in	0/2.29 m	

Lifting speed - raise/lower 41/33 sec 41/33 sec 32/26 sec 32/26 sec Tilt sensor activation (front to back/side to side) 3°/1.5° 3°/1.5° 3°/1.5° 3°/1.5° Tires - solid non-marking 15×5in 38×13 cm 15×5in 38×13 cm **Power** Power - FLA 24V DC 24V DC 24V DC 24V DC

	(4×6V 225Ah)	(4×6V 225Ah)	(4×6V 225Ah)	(4×6V 225Ah)
Power - Lithium-Ion	24V DC	24V DC	24V DC	24V DC
	(1×24V 90Ah)	(1×24V 90Ah)	(1×24V 90Ah)	(1×24V 90Ah)
Hydraulic tank capacity (E-Drive)	4 gal	15 L	4 gal	15 L
Hydraulic tank capacity (hydraulic drive)	4.5 gal	17L	-	-

Weight⁽³⁾ and Floor Loading⁽⁴⁾

Weight	4,038 lb	1,832 kg	3,913 lb	1,775 kg
Tire load max.	1,692 lb	767 kg	2,017 lb	915 kg
Tire contact pressure	111 psi	766 kPa	139.5 psi	938 kPa
Occupied floor pressure	247 psf	11.82 kPa	183 psf	8.63 kPa

Sound and Vibration Levels

Sound Pressure level (ground workstation)	< 70 dBA	< 70 dBA	< 70 dBA	< 70 dBA
Sound Pressure level (platform workstation)	< 70 dBA	< 70 dBA	< 70 dBA	<70 dBA
Vibrations	<8ft 2in/s²	$< 2.5 m/s^2$	< 8 ft 2 in/s²	$< 2.5 \text{m/s}^2$

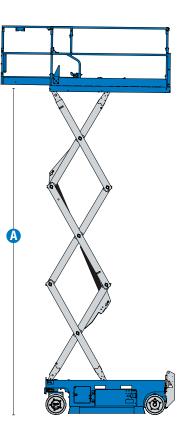
(1) The metric equivalent of working height adds 2 m to platform height. US adds 6 ft to platform height.

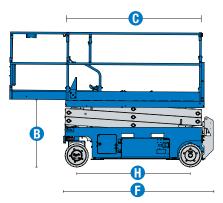
(2) Gradeability applies to driving on slopes and may vary depending on options and machine configurations. See operator's manual for details regarding slope ratings.

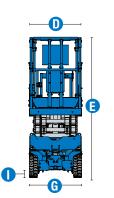
(3) Weight refers to standard configuration and may vary depending on options and/or country standards.

(4) Floor loading information is approximate and may vary depending on options and machine configurations. It should be used only with adequate safety factors.









GS[™]-2032 & GS-2046 Genie®

SKU: Standard Model

- GS2032E1AE0003: GS-2032, E-Drive
- GS203201AE0005: GS-2032, Hydraulic drive
 - * Build to Order

0p	tion availability S	S+	Bt0
	Standard FLA flooded lead acid batteries	V	~
	AGM Maintenance-free batteries	0	
er	Lithium-Ion battery	U	0
Power	Drive cut-out while charging	0	0
ď	Power Inverter	0	0
	Rear recessed charger receptacle		
<u> </u>			
	Folding rails, Full-height swing gate (GS-2046)	V	V
	Folding rails, Half-height swing gate (GS-2032)	V	V
	Slide out extension deck	V	~
	Air line to platform		0
	Automotive-style horn	0	0
-	AC power to platform	V	V
Platform	Descent, tilt and motion alarm	V	V
Ę	Diamond plate platform deck 🗸	V	V
B	Dual LED flashing beacons	V	V
	Electric horn	V	V
	Lanyard attachment points	V	V
	Platform control guard (PCON)	V	V
	Platform load sense system 🗸	V	V
	Proportional drive and lift	~	V
	SmartLink dual zone control system	V	V
	Lift Connect Telematics	0	0
	Lift Connect with Access Manager upgrade		0
	Biodegradable hydraulic oil		0
	EE Certification (Hydraulic drive)		0
	Lift Guard White Noise Alarm	0	0
	Lift Tools Spill Guard (E-Drive)		0
	Auxiliary platform lowering	V	V
S	Driveable at full height	V	V
Chassis	Dual front wheel sealed AC electric drive motors (E-Drive)	V	V
ha	Dual wheel multi-disc brakes 🗸	V	V
0	Electric brake release (E-Drive)	V	~
	Manual brake release (Hydraulic Drive)	V	V
	On board diagnostic system with battery charge indicator	V	~
	Pothole protection	V	V
	Side and rear fork pockets	V	V
	Solid non-marking tires	V	V
	Tech Pro Link connector	V	V
	Tie-down and lifting points	V	V

SKU: Standard Model

• GS-2046, E-Drive*





Indoor & Outdoor Use Side Forklift Pockets

Optional E-Drive



Genie Genuine Accessories⁽¹⁾

- Lift Tools Productivity Tools
- Lift Connect Telematics
- Tech Pro Link Handheld Device

(1) More accessories available from Genie Genuine Parts.

Product specifications are subject to change without notice or obligation. Photographs and/or drawings herein are for illustrative purposes only. Refer to the appropriate Operator's Manual for instructions on proper equipment use. Failure to follow instructions in the Operator's Manual may result in serious injury or death. The only warranty applicable to our equipment is the standard written warranty applicable to the particular product and sale and we make no other warranty, express or implied. Products and services listed may be trademarks, service marks or trade names of Terex Corporation and/or their subsidiaries in the USA and many other countries. Terex, Genie, Quality By Design, Xtra Capacity, Lift Power, Lift Guard, Lift Tools, Lift Connect and Tech Pro Link are registered trademarks of Terex Corporation or its subsidiaries. 09/22



